
做


FEATURES AND SPECIFICATIONS

Features and Benefits

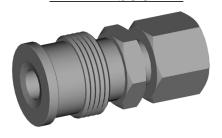
- The plug of this coupling can be mounted on CMW holders converting them for quick hose changes. An automatic water shut-off is built into the coupling.



MALE PLUG



FEMALE SOCKET



ORDERING INFORMATION AND DIMENSIONS

GENDER	TYPE	PIPE THREAD SIZE	PART NO.	ASSEMBLY PART NO.
MALE	PLUG	1/8"	18-135200-2	18-1352
FEMALE	SOCKET		18-135200-1	